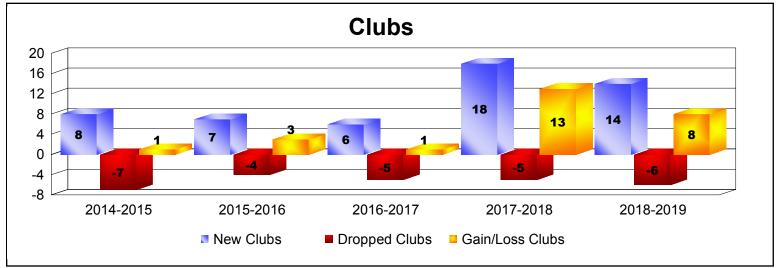
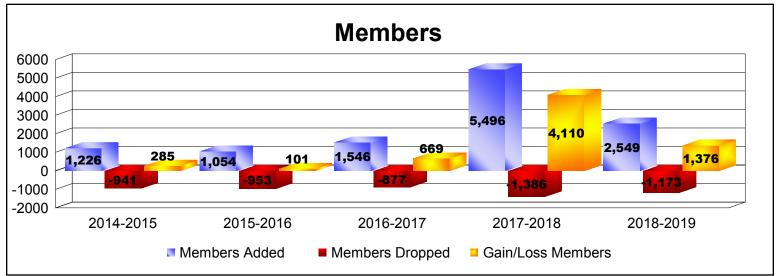
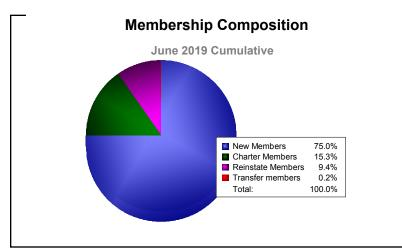
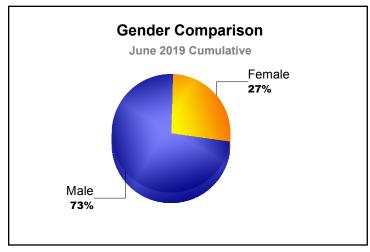
District 324B2 As of June 2019 Cumulative

Year	New Clubs	Dropped Clubs	Gain/ Loss Clubs	New Members	Charter Members	Reinstate Members	Transfer Members	Total Member Added	Total Members Dropped	Gain/ Loss Members
2014-2015	8	-7	1	854	243	74	55	1226	-941	285
2015-2016	7	-4	3	821	197	27	9	1054	-953	101
2016-2017	6	-5	1	1296	212	31	7	1546	-877	669
2017-2018	18	-5	13	4947	429	113	7	5496	-1386	4110
2018-2019	14	-6	8	1912	391	240	6	2549	-1173	1376
Average	11	-5	5	1966	294	97	17	2374	-1066	1308









MBR0065 Page 1 of 1 10/3/2019 3:09:00PM